## Video in Education: A Classroom on a Screen

Niravroh Laha Rachel Kwak

#### **Our Software:**

**My Paint** 

https://github.com/mypaint/mypaint/releases



**Open Broadcaster Software** 

https://obsproject.com/download7



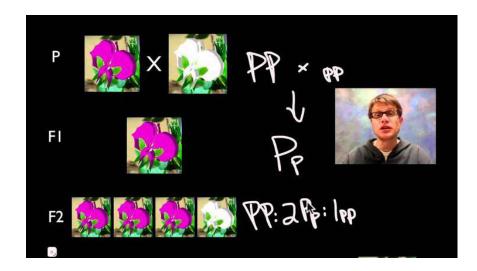
#### **Open Broadcaster Software**

Free, open source software for live streaming and recording

#### The Explosion of Educational Videos

## Why use these software? Advantages of Digital Lectures

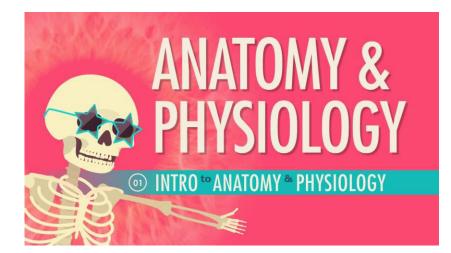
- More comfortable learning environment
- Convenience and flexibility
- More interaction and ability to concentrate
- Self-paced learning





## ANIMAL CELLS

#### CHEMISTRY & ENERGY











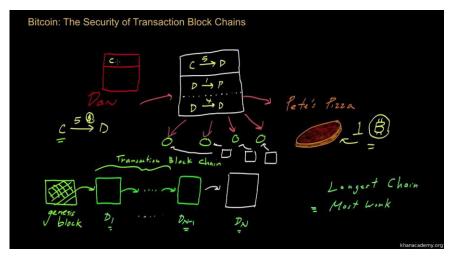









# KHANACADEMY







## **MyPaint**

#### Basic art application

#### Most notable features:

Unlimited canvas

Wide selection of brush tools

Free-hand friendly





#### **Open Broadcaster Software**

Free, open source software for live streaming and recording

#### **Open Broadcaster Software**

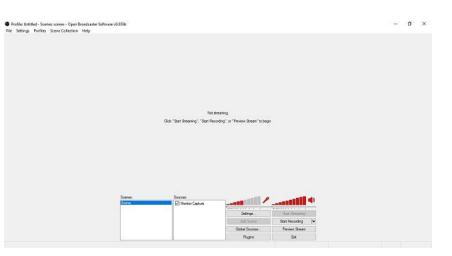
Screen capture software

Most notable features

Seamless integration of various video & audio inputs

Easy arrangement of scenes in 1 file

Excellent resource optimization



## How the Two Programs Unite

1. Set up hotkeys and other settings on OBS

2. Have MyPaint open

3. Select subregion on OBS to capture MyPaint canvas

4. Start and stop recording

5. View video through Recordings Folder on OBS

#### Sample Video: Concepts in CS

## Let's Make a Video!

What are the benefits of coming to SCALE?

