Securing PostgreSQL From External Attack

BRUCE MOMJIAN, ENTERPRISEDB

September, 2009



Abstract

Database systems are rich with attack vectors to exploit. This presentation explores the many potential PostgreSQL external vulnerabilities and shows how they can be secured.

Attack Vectors



External Attack Vectors

- 'Trust' security
- Passwords / authentication theft
- Network snooping
- Network pass-through spoofing
- Server / backup theft
- Administrator access

Internal Attack Vectors (Not Covered)

- Database object permissions
- Application vulnerability
- Operating system compromise

Authentication Security




Avoid 'Trust' Security

```
# TYPE DATABASE USER
                            CIDR-ADDRESS
                                                METHOD
# "local" is for Unix domain socket connections only
local all
                 all
                                                trust
# IPv4 local connections:
                            127.0.0.1/32
host all
                 all
                                                trust
# IPv6 local connections:
host all
                 all
                            ::1/128
                                                trust
```

Solution: Use the initdb -*A* flag, i.e., you don't want to see this:

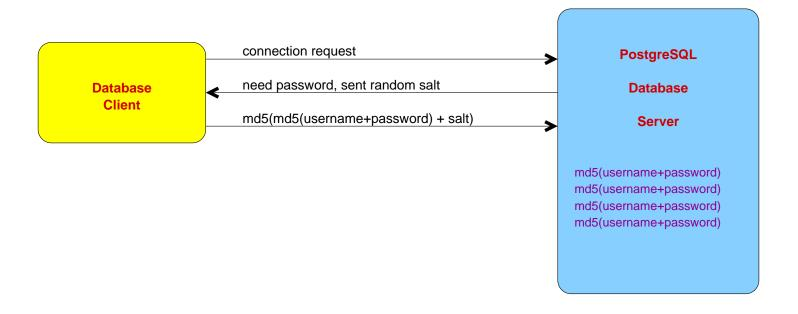
WARNING: enabling "trust" authentication for local connections You can change this by editing pg_hba.conf or using the -A option the next time you run initdb.

Password Snooping

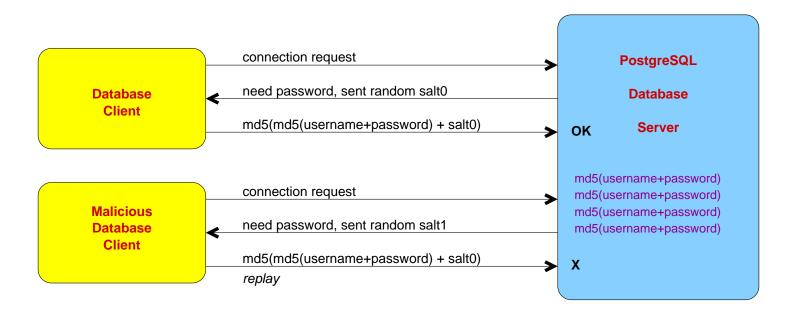


Using 'username' in the MD5 string prevents the same password used by different users from appearing the same. It also adds some randomness to the md5 checksums.

MD5 Authentication Prevents Password Snooping



MD5 Authentication Prevents Password Replay



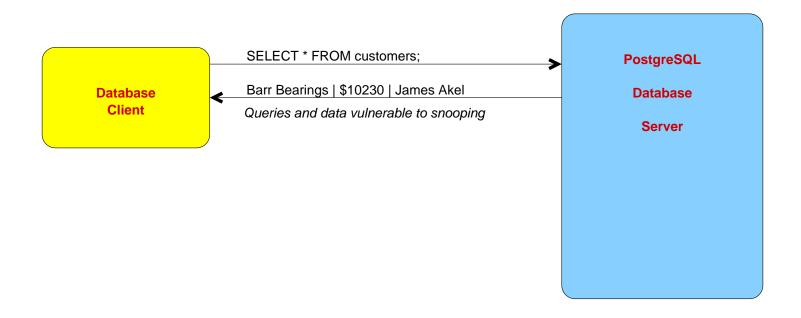
salt is a random four-byte integer so millions of connection attempts might allow the reuse of an old authentication reply.

Password Attacks

- Weak passwords
- Reuse of old passwords
- Brute-Force password attacks

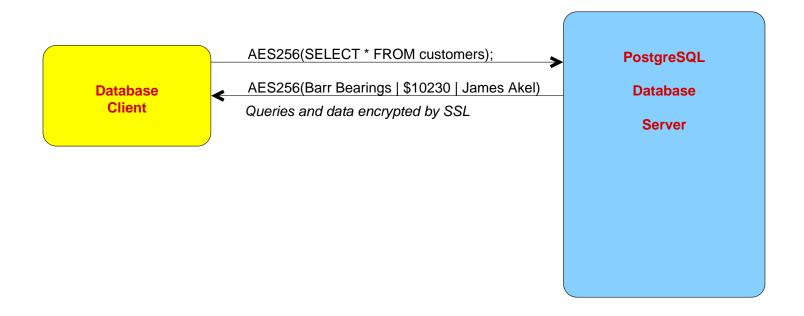
None of these vulnerabilities is prevented by Postgres directly, but external authentication methods, like LDAP, PAM, and SSPI, can prevent them.

Queries and Data Still Vulnerable to Network Snooping



Password changes are also vulnerable to snooping.

SSL Prevents Snooping By Encrypting Queries and Data

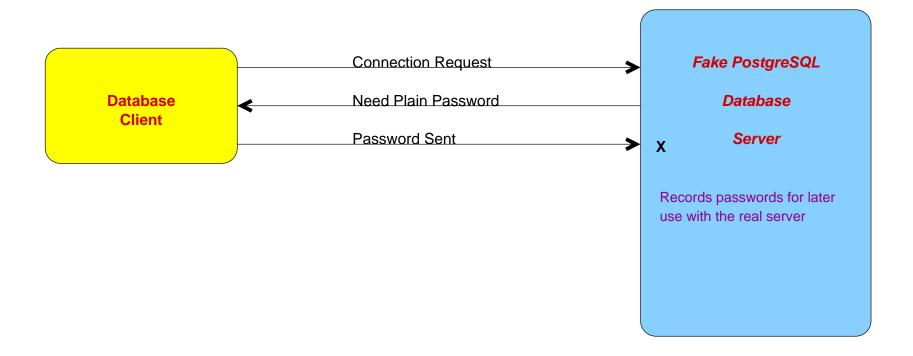


Preventing Spoofing



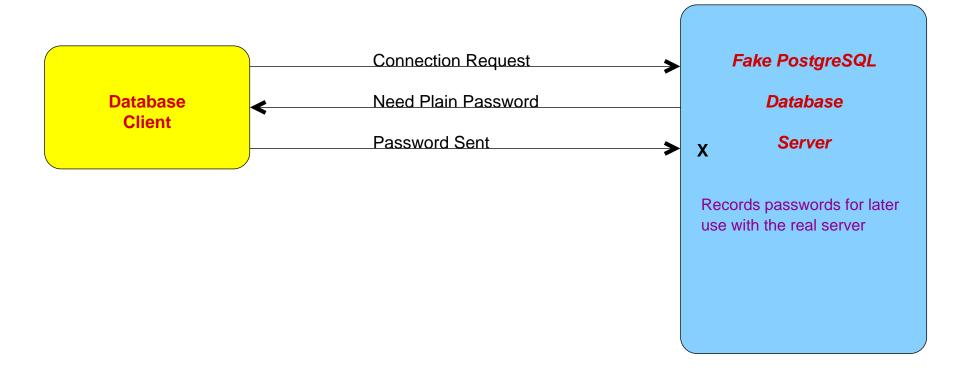
http://redwing.hutman.net/~mreed/warriorshtm/impostor.htm

Localhost Spoofing While the Database Server Is Down



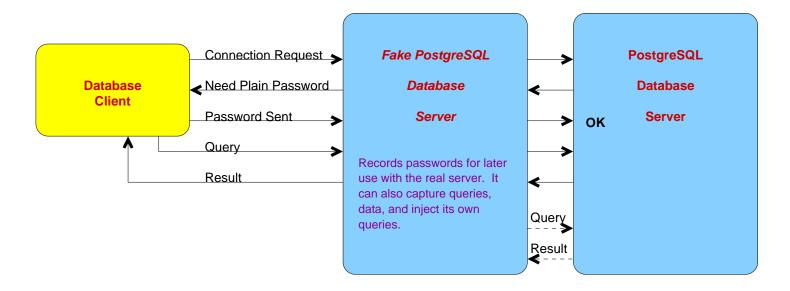
Uses a fake socket or binds to port 5432 while the real server is down. (/tmp is world-writable and 5432 is not a root-only port.)

Network Spoofing



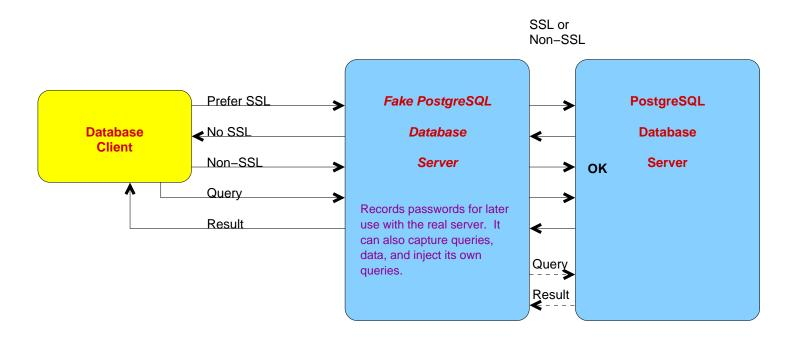
Without SSL 'root' certificates there is no way to know if the server you are connecting to is a legitimate server.

Network Spoofing Pass-Through



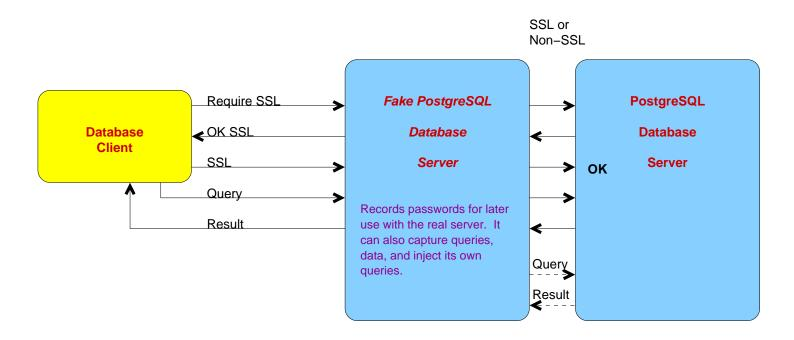
Without SSL 'root' certificates there is no way to know if the server you are connecting to is a legitimate server.

SSL 'Prefer' Is Not Secure



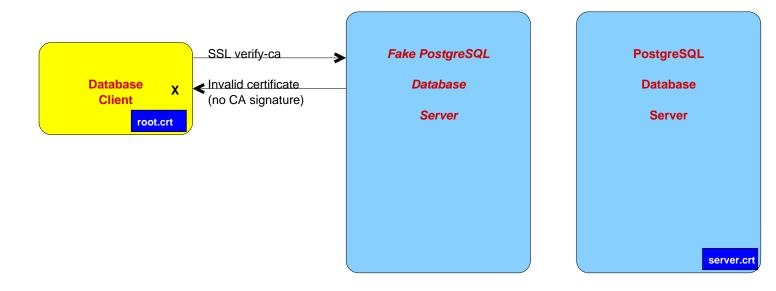
Without SSL 'root' certificates there is no way to know if the server you are connecting to is a legitimate server.

SSL 'Require' Is Not Secure From Spoofing

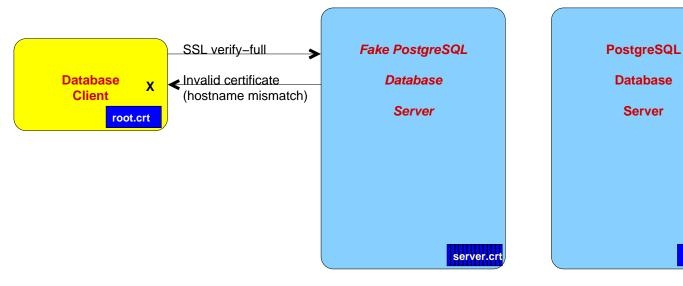


Without SSL 'root' certificates there is no way to know if the server you are connecting to is a legitimate server.

SSL 'Verify-CA' Is Secure From Spoofing




SSL 'Verify-full' Is Secure Even From Some Certificate Thefts



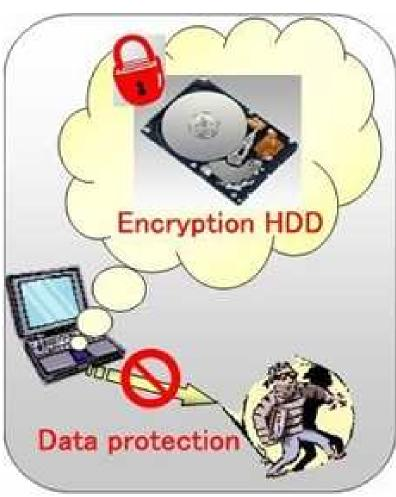
Certificate stolen from a CA-trusted computer, but not the database server.

Data Encryption To Avoid Data Theft



Disk Volume Encryption



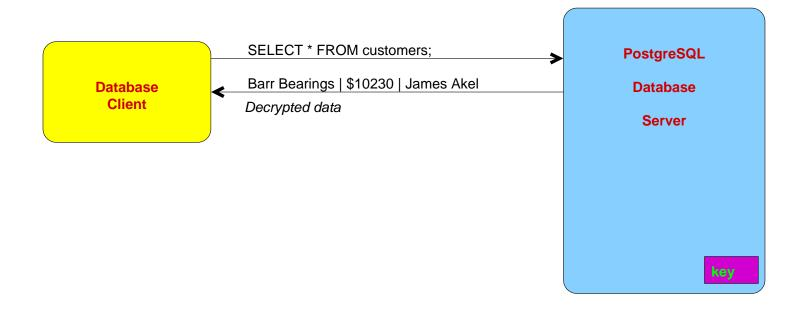


Column Encryption

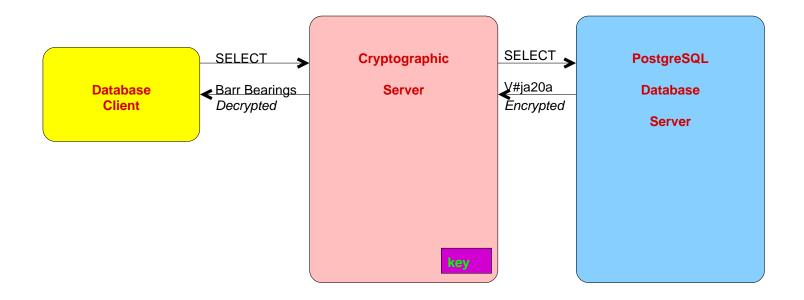
id	name	•	credit_card_number
•		Co. ;;;;	\xc30d04070302254dc045353f28 456cd241013e2d421e198f3320e8 41a7e4f751ebd9e2938cb6932390 5c339c02b5a8580663d6249eb24f 192e226c1647dc02536eb6a79a65 3f3ed455ffc5726ca2b67430d5

Encryption methods are decryptable (e.g. AES), while hashes are one-way (e.g. MD5). A one-way hash is best for data like passwords that only need to be checked for a match, rather than decrypted.

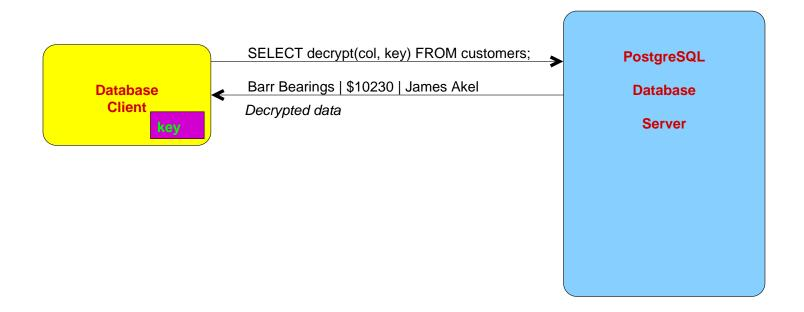
Where to Store the Key? On the Server



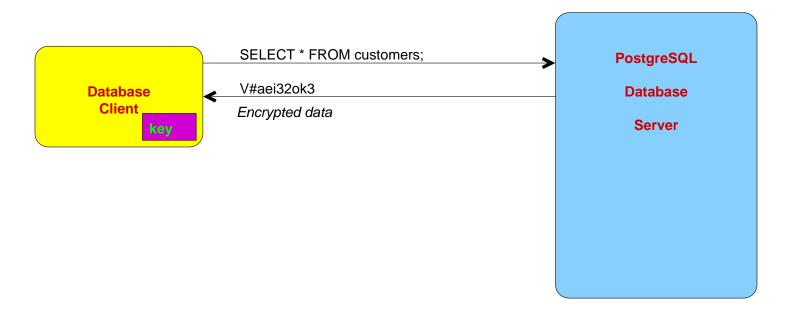
Store the Decryption Key On an Intermediate Server



Pass the Decryption Key Via SQL From the Client

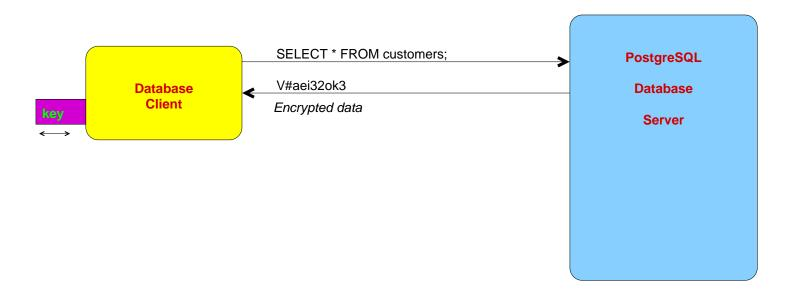


Decrypt On the Client



This prevents server administrators from viewing sensitive data.

Store the Decryption Key On a Client Hardware Token



This prevents problems caused by client hardware theft.

Conclusion

